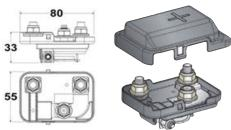
Power distribution fuse box for MEGA fuse

Thermoplastic box with lid to be used on the positive pole of the battery To be matched with a MEGA fuse. 200A max capacity.

Code	←→ mm	Fuses to be used
14.100.38	80x55x33(H)	14.099.44/45/46/47



Fuse holder boxes

Fit for regular blade fuses (ATP - ATO - ATC).

Equipped with control LED on each fuse.

12/24V voltage. 100A max total load.

20A max load for each fuse. Stickers with several signs included in the package.
Use the basic modules 1 and 2 to arrange the combinations shown and many others. The 100A max total load is the sole limit.

Code	Туре	Fuse housing	Contacts	←→ mm
14.182.01	basic module	6-unit fuse holder	faston	86x78x41
14.182.02	basic module	12-unit negative bus bar	faston	86x57x41









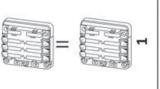


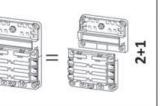


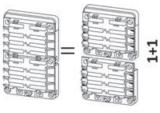


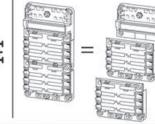












composition examples / esempi di composizione

Watertight blade fuse holder box

It can be used with standard, mini and micro fuses. Clear lid and watertight seal. Bayonet terminals.

Code	Fuse housings	Base mm	Max load A	Max load for single fuse
14.100.31	4	85x31	30	15
14.100.32	6	100x31	45	15
14.100.33	8	120x31	60	15
14.100.34	10	140x31	90	15





Watertight blade fuse holder with deep lid

It can be used with the following fuses: standard, mini, micro, standard resettable, mini resettable et micro resettable.

Code	Fuse housings	Base mm	Max load A	Max load for single fuse
14.100.81	4	85x31	30	15
14.100.82	6	100x31	45	15
14.100.83	8	120x31	60	15
14.100.84	10	140x31	90	15



